

# AIE-W4R

## 4 Port V/UHF Air Interface Emulator, 50 ... 2000 MHz

#### **Features**

- wideband
- 127 dB attenuation range
- LAN and USB Remote Interface
- Trigger interface
- compact 19", 1 U device

## **Applications**

- Air interface emulation
- Fading simulation
- Multiple access communication testing



#### At a Glance

The air interface emulator AIE-W4R enables the realistic emulation of HF levels for radio field communication such as in wireless networks. The device offers 4 bidirectional inputs and outputs for connecting different terminals. Each port can be fed separately with a composite RF signal. A freely programmable mixture of the other 3 signals can then be set individually for each port. The levels can be varied over a wide dynamic range using internal precision attenuators. The AIE-W4R makes it possible to emulate a realistic air interface in which connected terminals simultaneously receive field signals of different strengths from other terminals in the network. The reproducibility of different realistic scenarios in a laboratory environment saves time and money in product development and verification.

#### **Matrix function**

The AIE-W4R can also be used as a non-blocking matrix switch. Each input and output can be connected to the other ports in any way. Attenuators between the signal paths also allow the emulation of fading effects. Due to the fast response time of the attenuators, the device is ideal for efficient and fast solutions in automatic test systems.

#### Wideband

Due to its wide frequency range, the AIE-W4R is usable for many communication standards, including military communications.


#### **High Dynamic**

The adjustment range of the digitally controlled attenuator is 127.0 dB and can be freely adjusted in 0.25 dB steps. This enables use in test applications with the highest demands on dynamics and accuracy. The high attenuation range allows RF signal levels to be reduced below the sensitivity limit of connected devices.

#### **Synchronous Operation**

The AIE-W4R can be conveniently and efficiently remotely controlled via LAN and USB interfaces and an additional TRIGGER-IO port. With each execution of switching commands, the trigger interface delivers a precise voltage pulse that can be used for the synchronous execution of switching commands from other devices in the compound. In addition, external pulses can be applied to this port in order to synchronously trigger the execution of pending switching commands. The emulator's attenuator configuration can be preloaded with SCPI-oriented ASCII strings in a queue over the LAN interface. After a positive TTL pulse edge at the trigger input, the preloaded damper configuration is then executed by the hardware without delay.

#### Principle diagram





# **RF Specifications**

Parameter	Symbol	Min.	Тур.	Max.	Unit	Condition
impedance	ZIN/ZOUT		50		Ω	
low frequency	f <sub>min</sub>		50		MHz	
high frequency	f <sub>max</sub>		2000		MHz	
number of RF ports	n <sub>RF</sub>		4			bi-directional
return loss*2	S <sub>11</sub> , S <sub>22</sub>		-14		dB	
insertion loss*1	S <sub>21</sub>		-21		dB	f = 1 GHz
	S <sub>21</sub>		-23		dB	f = 2 GHz
attenuation dynamic*3	dATT		-30		dB	
attenuation range	$\Delta S_{21}$	0.00		127.0	dB	
attenuation resolution	dS <sub>21</sub>		0.25		dB	
attenuation accuracy	ATTERR		± 0.50		dB	@ 3 GHz, ATT = 63.5 dB
atten. setting time	taset		1		μs	
atten. response time	tarsp		1		ms	
DC voltage	UDC			20	V	
ESD discharge resistor	Resd		4.7		kΩ	all inputs and outputs
input power	P <sub>RF</sub>			+27	dBm	CW
RF connector	X <sub>RF</sub>	N female				rear side
trigger input	X <sub>TRIG</sub>	BNC female				internal 1 k $\Omega$ pull up, active high
trigger level	UTRIG	TTL (0 / 5 V)				
trigger offset	to		0.5		μs	50% trigger → 50% RF
attenuator settling time	trise		0.3		μs	10% → 90% RF

<sup>\*1:</sup> ch. attenuator setting: 0.00 dB

# **Common Specification**

Parameter	Symbol	Min.	Тур.	Max.	Unit	Condition	
voltage supply range	U <sub>AC</sub>	90	230	260	V	50 / 60 Hz AC	
power consumption	P <sub>AC</sub>		3		W		
power socket	X <sub>AC</sub>	IEC-60320 C14			country specific mains cable		
Dimensions and weight							
dimensions	WxHxD	approx. 482 x 44 x 460 mr		mm	19" 1 U, without connectors and handles		
weight	m		3		kg		
<b>Environment condition</b>	ıs						
operating temp. range	To	+5		+45	°C		
storage temp. range	Ts	-40		+70	°C		
Remote interfaces	Remote interfaces						
remote ports	LAN	10/100BaseT		TCP/IP		RJ45	
	USB	2.0 (high speed)			USB type B		
Product conformity							
Electromagnetic compatibility	EU: in line with EMC directive (2014/30/EC)  applied harmonized standards: EN 61326-1 (for use in industrial environment), EN 61326-2-1, EN 55011 (class B), EN 61000-3-2, EN 61000-3-3						
Electrical safety	EU: in line v (2014/35/E0		oltage dire	applied harmonized standard: EN 61010-1			
Ordering information	AIE-W	4R 2109.4202.1					

Quality Made in Germany


<sup>\*2:</sup> ch. attenuator setting: 127.00 dB

<sup>\*3:</sup> ch. attenuator setting 127.00, all other ch. attenuator setting 0.00 dB, referred to insertion loss

# **Appearances**

#### **Front View**

Similar appearance



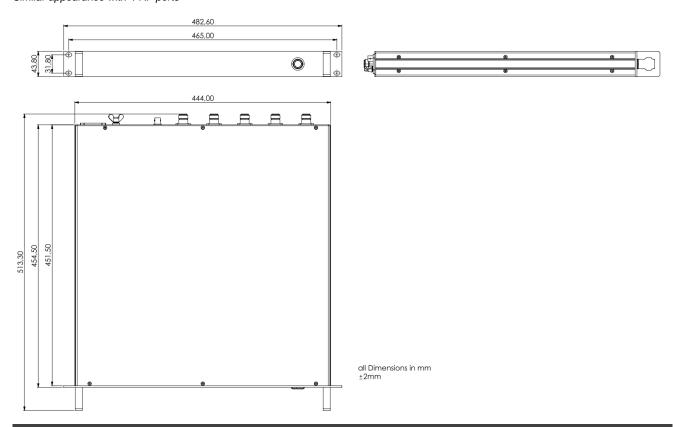
## **Rear View**

Similar appearance with 4 RF ports (X11...X14)



## **Dimensions**

Similar appearance with 4 RF ports



Becker Nachrichtentechnik GmbH ■ Kapellenweg 3 ■ 53567 Asbach - Germany ■ www.becker-rf.com





## **Related Products**

Product	Description	P/N
AIE-W5LR	5 Port Air Interface Emulator, 5009000 MHz, 1U 19" Device	2109.4002.1
AIE-W8LR	8 Port Air Interface Emulator, 5008000 MHz, 2U 19" Device	2109.4102.1
AIE-4X4LR	4X4 Channel Air Interface Emulator, 5009000 MHz, 127 dB attenuation range, 1U 19" Device	2109.4502.1
AIE-4X4LR	4X4 Channel Air Interface Emulator, 5009000 MHz, 63.5 dB attenuation range, 1U 19" Device	2109.4502.2
AIE-4X8LR	4X8 Channel Air Interface Emulator, 5009000 MHz, 63.5 dB attenuation range	2109.4602.2